

# Twice-Daily Oral Zinc in the Treatment of Patients With Coronavirus Disease 2019: A Randomized Double-Blind Controlled Trial

Saoussen Ben Abdallah,<sup>1</sup> Yosra Mhalla,<sup>2</sup> Imen Trabelsi,<sup>3</sup> Adel Sekma,<sup>3,4</sup> Rim Youssef,<sup>3,5</sup> Khaoula Bel Haj Ali,<sup>3,4</sup> Houda Ben Soltane,<sup>3,6</sup> Hajer Yacoubi,<sup>3,5</sup> Mohamed Amine Msolli,<sup>3,4</sup> Nejla Stambouli,<sup>7</sup> Kaouthar Beltaief,<sup>3,4</sup> Mohamed Habib Grissa,<sup>3,4</sup> Meriem Khrouf,<sup>3,6</sup> Zied Mezgar,<sup>3,6</sup> Chawki Loussaief,<sup>8</sup> Wahid Bouida,<sup>3,4</sup> Rabie Razgallah,<sup>9</sup> Karima Hezbri,<sup>10</sup> Asma Belguith,<sup>11</sup> Naouel Belkacem,<sup>12</sup> Zohra Dridi,<sup>13</sup> Hamdi Boubaker,<sup>3,4</sup> Riadh Boukef,<sup>3,5</sup> and Semir Nouira<sup>3,4</sup>

<sup>1</sup>Medical Intensive Care Unit, Fattouma Bourguiba University Hospital, Monastir, Tunisia; <sup>2</sup>Laboratory of Microbiology, Fattouma Bourguiba University Hospital, Monastir, Tunisia; <sup>3</sup>Research Laboratory LR12SP18, University of Monastir, Monastir, Tunisia; <sup>4</sup>Emergency Department, Fattouma Bourguiba University Hospital, Monastir, Tunisia; <sup>5</sup>Emergency Department, Sahloul University Hospital, Sousse, Tunisia; <sup>6</sup>Emergency Department, Farhat Hached University Hospital, Sousse, Tunisia; <sup>7</sup>UR17DN03—Research Unit, Military Defense, Military Hospital of Tunis, Tunisia; <sup>8</sup>Department of Infectious Disease, Fattouma Bourguiba University Hospital, Monastir, Tunisia; <sup>9</sup>DACIMA Consulting, Tunisi, Tunisia; <sup>10</sup>Opalia Recordati, Tunisia; <sup>11</sup>Department of Preventive Medicine, Fattouma Bourguiba University Hospital, Monastir, Tunisia; <sup>12</sup>Emergency Department, District Hospital Teboulba, Teboulba, Tunisia; and <sup>13</sup>Department of Cardiology, Fattouma Bourguiba University Hospital, Monastir, Tunisia

**Background.** Zinc supplementation has been considered a potential therapy for coronavirus disease 2019 (COVID-19). We aimed to examine zinc efficacy in adult patients with COVID-19 infection.

*Methods.* We conducted a prospective, randomized, double-blind, placebo-controlled multicenter trial. Patients who were tested positive for COVID-19 without end-organ failure were randomized to oral zinc (n = 231) or matching placebo (n = 239) for 15 days. The primary combined outcome was death due to COVID-19 or intensive care unit (ICU) admission  $\leq$ 30 days after randomization. Secondary outcomes included length of hospital stay for inpatients and duration of COVID-19 symptoms with COVID-19-related hospitalization for outpatients.

**Results.** 190 patients (40.4%) were ambulatory and 280 patients (59.6%) were hospitalized. Mortality at 30 days was 6.5% in the zinc group and 9.2% in the placebo group (OR: .68; 95% CI .34–1.35); ICU admission rates were, respectively, 5.2% and 11.3% (OR: .43; 95% CI .21–.87). Combined outcome was lower in the zinc group versus the placebo group (OR: .58; 95% CI .33–.99). Consistent results were observed in prespecified subgroups of patients aged <65 years, those with comorbidity, and those who needed oxygen therapy at baseline. Length of hospital stay was shorter in the zinc group versus the placebo group (difference: 3.5 days; 95% CI .2.76–4.23) in the inpatient group; duration of COVID-19 symptoms decreased with zinc treatment versus placebo in outpatients (difference: 1.9 days; 95% CI .62–2.6). No severe adverse events were observed during the study.

*Conclusions.* Our results showed that, in COVID-19 patients, oral zinc can decrease 30-day death, ICU admission rate and can shorten symptom duration.

**Clinical Trials Registration.** ClinicalTrials.gov, NCT05212480. **Keywords.** SARS-CoV-2; COVID-19; zinc; outcome.

The coronavirus disease 2019 (COVID-19) pandemic has created a global health crisis since its first emergence in China in late December 2019. Its high transmissibility and increased morbidity have made COVID-19 a serious public health threat and burden [1]. Various drugs were initially proclaimed effective against severe acute respiratory syndrome coronavirus 2 (SARS-CoV-2), the etiological agent of COVID-19; they were

Clinical Infectious Diseases®

https://doi.org/10.1093/cid/ciac807

later disapproved [2]. Like in many other diseases, the regulation of white blood cell production using immuno-nutrition is a novel concept that could be applied to COVID-19. Some molecules and nutrients such as zinc play central roles in keeping the function and integrity of the immune system [3, 4]. It has been shown that serum zinc was inversely correlated with outcome in sepsis, highlighting the potential value of the zinc approach in COVID-19 treatment [5-8]. Nevertheless, there is still limited evidence to support such a role of zinc in COVID-19, with the exception of observational studies and a few randomized clinical trials with small sample sizes [9-11]. The objective of the present trial was to evaluate the effect of zinc supplementation in non-critically ill patients with COVID-19. Our a priori hypothesis was that supplementation with zinc would reduce 30-day mortality and need for intensive care unit (ICU) admission.

Received 14 June 2022; editorial decision 26 September 2022; published online 4 November 2022

Correspondence: S. Nouira, Emergency Department and Laboratory Research (LR12SP18), Fattourna Bourguiba University Hospital, Monastir 5000, Tunisia (semir.nouira@rns.tn).

<sup>©</sup> The Author(s) 2022. Published by Oxford University Press on behalf of Infectious Diseases Society of America. All rights reserved. For permissions, please e-mail: journals.permissions @oup.com

## **METHODS**

# **Study Design**

VIZIR (viral infection treatment with oral zinc: a randomized controlled trial in COVID-19) was a prospective, randomized, double-blind, placebo-controlled multicenter trial, conducted from 15 February 2022 to 4 May 2022. The protocol was approved by the institutional review board of all of the participating centers. The VIZIR study was carried out in Tunisia, in 3 Tunisian university referral hospitals (Fattouma Bourguiba Hospital Monastir, Sahloul Hospital Sousse, Farhat Hached Hospital Sousse) and 2 nonuniversity hospitals (Ksar Hlel Hospital, Teboulba Hospital). Patients were first screened in the COVID-19 triage unit of each participating center. Written informed consent was obtained from all patients before enrollment.

### **Study Participants**

Patients were eligible if they were 18 years or older and had a diagnosis of COVID-19. In all included patients, the diagnosis of COVID-19 was performed by reverse transcriptase–polymerase chain reaction (RT-PCR) or rapid antigen test. Diagnostic imaging (computed tomography scan) was performed in patients who had a negative first RT-PCR test result with concern for a false-negative RT-PCR (observer errors and low viral RNA levels). In all cases, a diagnostic confirmation by repeated RT-PCR test was carried out.

#### **Exclusion Criteria**

Patients were excluded if symptoms started beyond 7 days before inclusion. Patients under zinc treatment or with known hypersensitivity to zinc; severe comorbid conditions, including heart, liver, or renal failure (estimated glomerular filtration rate  $\leq$ 30 mL/min/ 1.73 m<sup>2</sup>); malignancies; unsuitability for oral administration; swallowing disorders; cognitive impairments or poor mental status; and need for immediate ICU admission justified by the need for use of respiratory or cardiovascular organ support (oxygen delivered by high-flow nasal cannula, noninvasive or invasive mechanical ventilation, or the use of vasopressors or inotropes) were exclusion criteria. Refusal or inability to consent or to communicate were also exclusion criteria.

#### **Randomization and Interventions**

For all included patients we collected the following data at the first medical visit: demographic and clinical data including age, gender, comorbidities, completed vaccination status (currently 1, 2, or 3 doses of COVID-19 vaccine depending on the vaccine), symptoms, current treatment and physical examination findings, and severity grades (asymptomatic [grade I], symptomatic without oxygen support [grade II], and symptomatic with oxygen support [grade III]). Masked randomization was centralized and done electronically through an automated interactive web-response system (Dacima Software). Participants were

randomly assigned (1:1) to either zinc treatment (zinc group) or placebo (placebo group). Allocation sequence was not stratified. Patients enrolled in the zinc group received 25 mg of elemental zinc (Zinc plus; Opalia Recordati, Tunisia) twice a day for 15 days. Patients enrolled in the placebo group received 1 capsule twice a day for 15 days. Zinc and placebo capsules were prepared, packed, and specified by code numbers in similar shapes. The trial team, site staff, and patients were unaware of the randomized assignments. All patients received supportive care according to national guidelines. Standard-of-care background therapy included corticosteroids, prophylactic anticoagulation, supplemental oxygen, and other treatments as clinically indicated. Trained research coordinators followed patients prospectively at home (outpatients were contacted via telephone calls) or in the hospital documenting compliance with study treatment and outcomes. For outpatients, we assessed at the 15-day and 30-day follow-up the evolution of clinical symptoms, duration and appearance of new symptoms, the need for hospitalization, need for ICU admission, and survival status. All outpatients were encouraged to report all adverse events and symptom evolution during the study period. For inpatients, we recorded death, need for ICU admission and length of ICU and hospital stay at 30-day evaluation. The database was a validated electronic case report form (eCRF). All eCRF users were trained as per completion guidelines and the data entry was done directly by the study staff with the patients.

#### **Outcome Criteria**

The primary outcomes measures were death rate, ICU admission rate, and combined outcome within 30 days after randomization. Secondary outcomes included length of stay in the hospital and protocol treatment safety. In outpatients, secondary outcomes also included duration of COVID-19 symptoms, need for hospitalization and oxygen therapy. We assessed all of the secondary outcomes through 30 days after randomization.

#### **Statistical Analysis**

#### Sample Size Calculation

Based on a projected combined event rate (death and ICU admission) at 30 days estimated at 30%, and using an α-value of 0.05, a study of 460 patients will have 80% power to detect a 10% decrease in absolute risk in the zinc treatment group compared with the placebo group. The sample size was increased by 5% to compensate for the number of patients randomized but lost to follow-up, for a total sample size of 485 patients. We report mean and standard deviation, median and interquartile range, and frequency and percentages, depending on the nature and distribution of variables. We compared continuous variables using Student's *t* test. We compared categorical variables using Fisher's exact test. We included odds ratio (ORs) and 95% confidence intervals (CIs) in the comparison of 30-day primary and secondary outcomes for each intervention, both overall and in prespecified subgroups, defined according to characteristics at randomization: age, gender, comorbidity (obesity, history of arterial hypertension, cardiac disease, diabetes mellitus, chronic obstructive pulmonary disease, asthma, or kidney disease), and baseline clinical severity grading. The differences in the distributions of the severity grades between the zinc group and the placebo group at 15 days and at 30 days were analyzed with the use of Wilcoxon–Mann–Whitney test generalized ORs. Frequencies of adverse events and complications were compared with the chi-square test. All analyses were done according to the intention-to-treat principle, without adjustment for multiple comparisons. Two-sided *P* values of less than .05 were considered to indicate statistical significance. All analyses were done using the Statistical Package for Social Sciences software (SPSS version 20). This study is registered with ClinicalTrials.gov (NCT05212480).

# RESULTS

We screened 1200 patients; 513 were eligible and 482 were enrolled (Figure 1). Twelve randomly assigned patients could not

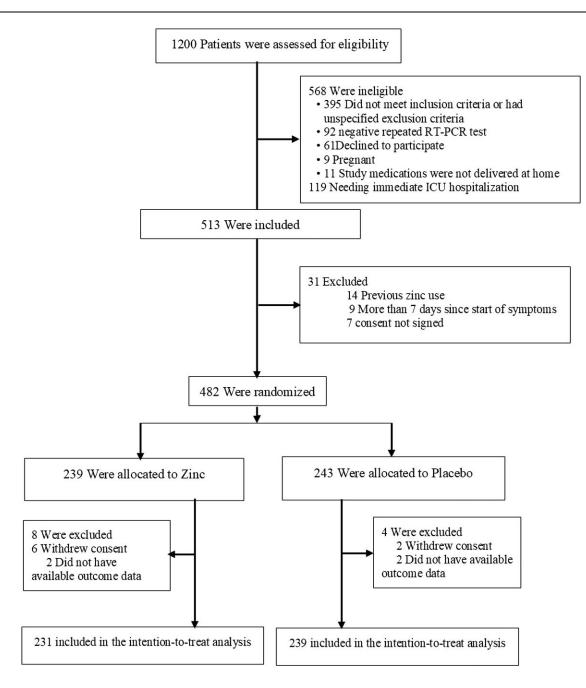


Figure 1. Flow diagram. Abbreviations: ICU, intensive care unit; RT-PCR, reverse transcriptase-polymerase chain reaction.

be evaluated, 8 withdrew consent and 4 because we could not ascertain their 30-day vital status; thus, there were 470 patients in the final intention-to-treat analysis. These patients were randomly assigned to either the zinc group (231 patients) or the placebo group (239 patients). Baseline characteristics of the included patients are summarized in Table 1. One hundred ninety patients (40.4%) were treated as outpatients and 280 patients (59.6%) were hospitalized. The mean duration between the first COVID-19 symptom and inclusion in the study was  $4.6 \pm 1.1$ days. The mean age of patients was  $54.2 \pm 17.3$  years, 53% were men, and the mean body mass index was  $27.3 \pm 3.8$  kg/m<sup>2</sup>. The most frequent comorbidities were hypertension (23.4%)

Table 1. Population Characteristics at Inclus
---

	Zinc (n = 231)	Placebo (n = 239)
Age, mean (SD), y	54.6 (17.4)	53.7 (17.2)
Male gender, n (%)	121 (52.4)	128 (53.6)
BMI, mean (SD), kg/m <sup>2</sup>	27.2 (3.4)	27.4 (4.2)
Active smoking, n (%)	36 (15.6)	36 (15.1)
Type 2 diabetes, n (%)	37 (16)	54 (22.6)
Hypertension, n (%)	51 (22.1)	59 (24.7)
Coronary artery disease, n (%)	5 (2.2)	9 (3.8)
COPD, n (%)	7 (3)	4 (1.7)
Asthma, n (%)	6 (2.6)	5 (2.1)
Renal failure, n (%)	4 (1.7)	1 (0.4)
Clinical signs, n (%)		
Asthenia	128 (55.4)	137 (57.3)
Cough	116 (50.2)	105 (43.9)
Fever	94 (40.7)	89 (37.2)
Polypnea	70 (30.3)	73 (30.5)
Headache	62 (26.8)	72 (30.1)
Chest pain	33 (14.3)	30 (12.6)
Diarrhea	29 (12.6)	33 (13.8)
Joint pain	25 (10.8)	16 (6.7)
Anosmia	19 (8.2)	28 (11.7)
Vomiting	17 (7.4)	17 (7.1)
Taste loss	13 (5.6)	20 (8.4)
Abdominal pain	10 (4.3)	18 (7.5)
Vital signs, mean (SD)		
Systolic blood pressure, mmHg	114 (41)	119 (38)
Diastolic blood pressure, mmHg	75 (25)	76 (22)
Respiratory rate, cycle/min	22 (4)	21 (3)
Heart rate, beats/min	95 (16)	94 (15)
Pulse oxygen saturation, %	92 (5)	93 (3)
Hospitalization, n (%)	146 (63.2)	134 (56.1)
Medication for COVID-19 other than the study drug, n (%)		
Dexamethasone or other steroids	87 (37.7)	90 (37.7)
Oxygen	106 (45.9)	96 (40.2)
Antibiotics	52 (22.5)	45 (18.8)
Paracetamol	132 (57.1)	123 (51.5)
Vitamin C	26 (11.3)	26 (10.9)
Anticoagulants	119 (51.5)	108 (45.2)

Abbreviations: BMI, body mass index; COPD, chronic obstructive pulmonary disease; COVID-19, coronavirus disease 2019; SD, standard deviation.

line characteristics between the 2 groups. Specifically, the distribution of severity grades in the 2 groups was similar: 5.6% and 5.9% of the zinc and placebo groups, respectively, were grade I, 34.2% and 35.1% were grade II, and 60.2% and 59% were grade III. Overall, 37 deaths were reported, 30 (81.1%) occurred in the ICU, and 7 (18.9%) outside the ICU. In the zinc group, 30-day mortality was 6.5% (95% CI 3.3-9.6), ICU admission rate was 5.2% (95% CI 2.3-8.0), and the rate of combined outcome was 10.4% (95% CI 6.4-14.3). In the placebo group, 30-day mortality was 9.2% (95% CI 5.5-12.8), ICU admission rate was 11.3% (95% CI 5.5-12.8), and the rate of combined outcome was 16.7% (95% CI 12.0-21.4) (Table 2). The combined outcome was reduced in the zinc group compared with the placebo group (OR: .58; 95% CI .33-.99) (Table 2); this difference was mainly related to the decrease in ICU admissions (OR: .43; 95% CI .21-.87), whereas the death rate was not different between study groups (OR: .68; 95% CI .34-1.35). In prespecified subgroup analysis, there was evidence of a treatment positive effect with zinc, as compared with placebo, in inpatients, patients aged more than 65 years, patients with comorbidity, and those requiring oxygen at baseline regarding combined primary outcome (Figure 2). In the inpatient subgroup, the length of hospital stay was reduced in the zinc group compared with the placebo group  $(7.1 \pm$ 3.4 days vs 10.6 ± 2.8 days; difference: 3.5 days; 95% CI 2.76-4.23 days). In the outpatient subgroup, the duration of COVID-19 symptoms was shorter in the zinc group compared with the placebo group  $(9.6 \pm 4.1 \text{ days vs } 12.8 \pm 6.7 \text{ days; dif-}$ ference: 1.9 days; 95% CI .62-2.6 days), whereas the hospital admission rate was similar in both groups (1.2% vs 3.8%, respectively) (OR: .30; 95% CI .03-2.8). The distributions of patients in the 2 groups on the basis of severity grade at baseline and at 15- and 30-day evaluation are shown in Figure 3. The percentage of grade I patients increased to 22.1% and 64.3%

and diabetes (19.4%). Approximately 20% of patients had a history of complete anti-COVID-19 vaccination (n = 94)

and 23% received at least 1 dose (n = 108). Asthenia (56.4%),

cough (47%), and fever (38.9%) were the most common signs

at initial presentation; 38.9% of patients had oxygen saturation

of less than 92%. Adjunctive treatment included paracetamol

(54.3%), steroids (37.7%), anticoagulants (48.3%), and oxygen

via facial mask (42.9%). Patients did not receive any antivirals

during the trial. There were no significant differences in base-

# Table 2. Thirty-Day Primary Outcome

	Zinc (n = 231)	Placebo (n = 239)	Ρ	OR [95% CI]
Death, n (%)	15 (6.5)	22 (9.2)	.27	.68 [.34–1.35]
ICU admission, n (%)	12 (5.2)	27 (11.3)	.01	.43 [.21–.87]
Composite outcome, n (%)	24 (10.4)	40 (16.7)	.04	.58 [.33–.99]

Abbreviations: CI, confidence interval; ICU, intensive care unit; OR, odds ratio.

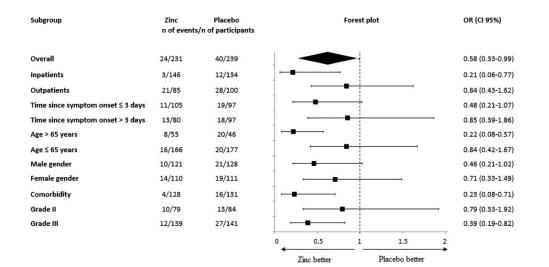
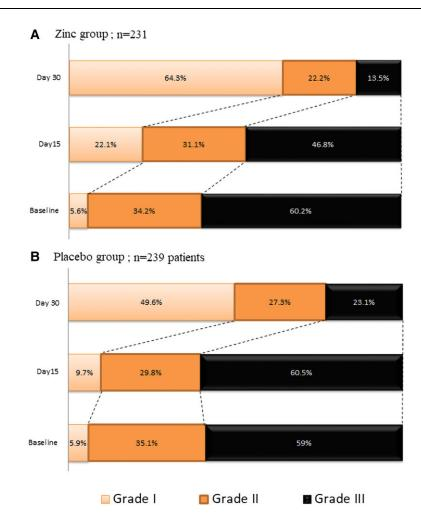


Figure 2. Forest plot of analyses of zinc as compared with placebo for the primary combined outcome including COVID-19–related death or intensive care unit admission at 30-day follow-up. Abbreviations: CI, confidence interval; COVID-19, coronavirus disease 2019; OR, odds ratio.



**Figure 3.** Shown is the distribution of severity grades in the zinc (*A*) and placebo (*B*) groups at baseline, at day 15, and at day 30. The severity grades indicate the following: I, no symptoms at all; II, COVID-19 symptoms without oxygen requirement; III, COVID-19 symptoms with oxygen requirement. At baseline, there was not a significant difference between the zinc group and the placebo group in the overall distribution of severity grades. At 15 days, a significant difference between the study groups was observed (P=.01). The distribution of severity grades at 30 days did not show significant differences between study groups. Abbreviation: COVID-19, coronavirus disease 2019.

in the zinc group, respectively, at 15 and 30 days compared with 9.7% (difference: 12.7%; 95% CI 2.4-22.4) and 49.6% in the placebo group (difference: 15%; 95% CI 1.1-28.3). The percentage of grade III patients decreased to 46.8% (-13.4%) in the zinc group and increased to 60.5% (+1.5%) in the placebo group at 15 days (difference: 14.9%; 95% CI .01-27.4); at 30 days, the percentage of grade III patients decreased to 13.5% (-46.7%) in the zinc group and to 23.1% (-35.9%) in the placebo group (difference: 10.8%; 95% CI -1.03% to 20.2). With regard to adverse events, there were no important between-group differences in the incidence of adverse events during the treatment period. Minor adverse events were observed in 9 patients (3.9%) in the zinc group and 17 patients (7.1%) in the placebo group (OR: .52; 95% CI .23-1.12). Most of them were digestive symptoms. No treatment-related serious adverse events were reported in either treatment group.

# DISCUSSION

In this multicenter, randomized, double-blind trial involving patients with COVID-19, a significant and clinically meaningful decrease in 30-day ICU admission rate and shorter duration of COVID-19 symptoms were observed with oral zinc administered for 15 days. In our prespecified subgroup analyses, we found that this benefit was especially observed in aged patients and those with comorbid conditions or those who need oxygen.

The activity of zinc against infectious pathogens has been demonstrated in a variety of viral species [12–16]. However, there is very scant information available on the role and effect of zinc in coronavirus disease [17–21]. Jothimani et al [18] in a recently published study including 47 patients with COVID-19 demonstrated that zinc deficiency was present in more than half (57.4%) of their cohort and was associated with prolonged hospitalization and increased mortality compared with a control group. In 4 outpatients with COVID-19, Finzi [19] reported that treatment with zinc reduced disease symptoms within 24 hours. Several clinical trials are currently investigating the effects of various doses of zinc either alone or with ionophores on the initiation and the progression of COVID-19 in patients.

To our knowledge, this study is the first well-powered, placebo-controlled clinical trial to report results of zinc for the treatment of patients with COVID-19. When administered orally to patients hospitalized with COVID-19 without end-organ failure, zinc demonstrated its efficacy to prevent ICU admission and to reduce hospital length of stay; for outpatients, zinc reduced symptom duration. Zinc should be considered for the treatment of patients with COVID-19.

Major strengths of our trial include being a randomized controlled trial and the large sample size. Moreover, subgroup analyses showed consistent results across both low- and highrisk patients. For inpatients, although the risk of death among patients receiving zinc and placebo was similar, the absolute risk reduction in ICU admission was approximately 10% and the length of hospital stay was reduced by 3 days. These results suggest that, for survivors, the disease trajectory is milder in zinc-group patients, with reduced need for hospital care and organ support. In outpatients, zinc treatment was associated with a reduction in COVID-19 symptom duration by approximately 3 days; in addition, there was a trend for fewer hospital admissions in patients in the zinc group, but the difference was not significant because of the small sample size of this category of patients. Our results should be highlighted with regard to not only the magnitude of a zinc positive effect but also the fact that this product is readily available at a low price to a larger percentage of the population, with minimal risk.

This trial has several limitations. First, generalizability is limited beyond patients with moderate clinical severity. Second, whether using zinc at higher doses than those prescribed in this trial would lead to different results is a question that needs to be investigated. Of note, the dose of zinc used in our study is within the range that is currently recommended [22]. Of relevance, 50 mg of zinc per day was found to be tolerable and unlikely to induce toxicity. Third, one could argue that longer treatment with zinc (>15 days) could add more clinical benefit. It is an important question, and we probably need specific data on long-term outcome and the possible preventive effect of zinc against the risk of long COVID [23]. The success of zinc treatment may be dependent on zinc serum levels; we did not assess serum zinc in the present study, and so we could not verify this relationship. Finally, although follow-up via telephone contact does not replace face-to-face visits, it was possible for us to assess outcomes in almost all of our included patients.

In summary, oral zinc treatment for 15 days is associated with a nearly 40% reduction in death and ICU admission, with shortening of symptom duration, in patients with COVID-19. Our results have very important clinical relevance in the absence of specific effective curative treatment.

#### Notes

**Disclaimer.** The funder of the study had no role in the study design, data collection, data analysis, data interpretation, or writing of the report. The corresponding author had full access to all the data in the study and had final responsibility for the decision to submit for publication.

*Financial support.* This work was supported by Opalia Recordati, Tunisia.

**Potential conflicts of interest.** The authors: No reported conflicts of interest. All authors have submitted the ICMJE Form for Disclosure of Potential Conflicts of Interest.

#### References

- World Health Organization (WHO). Coronavirus disease (COVID-19) pandemic. Available at: https://www.who.int/publications/m/item/weekly-epidemiologicalupdate-on-covid-19—14-september-2022. Accessed 16 September 2022.
- Drożdżal S, Rosik J, Lechowicz K, et al. An update on drugs with therapeutic potential for SARS-CoV-2 (COVID-19) treatment. Drug Resist Update 2021; 59: 100794.
- 3. Gammoh NZ, Rink L. Zinc in infection and inflammation. Nutrients 2017; 9:624.

- Sapkota M, Knoell DL. Essential role of zinc and zinc transporters in myeloid cell function and host defense against infection. J Immunol Res 2018; 2018:4315140.
- Hoeger J, Simon TP, Beeker T, Marx G, Haase H, Schuerholz T. Persistent low serum zinc is associated with recurrent sepsis in critically ill patients—a pilot study. PLoS One 2017; 12:e0176069.
- Elalfy H, Besheer T, El-Mesery A, et al. Effect of a combination of nitazoxanide, ribavirin, and ivermectin plus zinc supplement (MANS.NRIZ study) on the clearance of mild COVID-19. J Med Virol 2021; 93:3176–3183.
- Skalny AV, Rink L, Ajsuvakova OP, et al. Zinc and respiratory tract infections: perspectives for COVID-19 (review). Int J Mol Med 2020; 46:17–26.
- Yasui Y, Yasui H, Suzuki K, et al. Analysis of the predictive factors for a critical illness of COVID-19 during treatment—relationship between serum zinc level and critical illness of COVID-19. Int J Infect Dis 2020; 100:230–236.
- Pechlivanidou E, Vlachakis D, Tsarouhas K, et al. The prognostic role of micronutrient status and supplements in COVID-19 outcomes: a systematic review. Food Chem Toxicol 2022; 162:112901.
- Balboni E, Zagnoli F, Filippini T, Fairweather-Tait SJ, Vinceti M. Zinc and selenium supplementation in COVID-19 prevention and treatment: a systematic review of the experimental studies. J Trace Elem Med Biol 2022; 71:126956.
- Beran A, Mhanna M, Srour O, et al. Clinical significance of micronutrient supplements in patients with coronavirus disease 2019: a comprehensive systematic review and meta-analysis. Clin Nutr ESPEN 2022; 48:167–177.
- Krenn BM, Gaudernak E, Holzer B, Lanke K, Van Kuppeveld FJ, Seipelt J. Antiviral activity of the zinc ionophores pyrithione and hinokitiol against picornavirus infections. J Virol 2009; 83:58–64.
- 13. Korant BD, Kauer JC, Butterworth BE. Zinc ions inhibit replication of rhinoviruses. Nature **1974**; 248:588–90.

- Johnson JK, Harris FL, Ping XD, Gauthier TW, Brown LAS. Role of zinc insufficiency in fetal alveolar macrophage dysfunction and RSV exacerbation associated with fetal ethanol exposure. Alcohol 2019; 80:5–16.
- Suara RO, Crowe JE jr. Effect of zinc salts on respiratory syncytial virus replication. Antimicrob Agents Chemother 2004; 48:783–90.
- Gorbalenya AE, Enjuanes L, Ziebuhr J, Snijder EJ. Nidovirales: evolving the largest RNA virus genome. Virus Res 2006; 117:17–37.
- Rahman MT, Idid SZ. Can Zn be a critical element in COVID-19 treatment? Biol Trace Elem Res 2021; 199:550–558.
- Jothimani D, Kailasam E, Danielraj S, et al. COVID-19: poor outcomes in patients with zinc deficiency. Int J Infect Dis 2020; 100:343–349.
- Finzi E. Treatment of SARS-CoV-2 with high dose oral zinc salts: a report on four patients. Int J Infect Dis 2020; 99:307–309.
- Patel O, Chinni V, El-Khoury J, et al. A pilot double-blind safety and feasibility randomized controlled trial of high-dose intravenous zinc in hospitalized COVID-19 patients. J Med Virol 2021; 93:3261–3267.
- 21. Thomas S, Patel D, Bittel B, et al. Effect of high-dose zinc and ascorbic acid supplementation vs usual care on symptom length and reduction among ambulatory patients with SARS-CoV-2 infection: the COVID A to Z randomized clinical trial. JAMA Netw Open 2021; 4:e210369.
- 22. COVID-19 Treatment Guidelines Panel. Coronavirus disease 2019 (COVID-19) treatment guidelines. National Institutes of Health. Available at: https://www.covid19treatmentguidelines.nih.gov/. Accessed 29 July 2022.
- Huang C, Huang L, Wang Y, et al. 6-Month consequences of COVID-19 in patients discharged from hospital: a cohort study. Lancet 2021; 397:220–232.